

# **EMEA Economic Perspectives**

Greece: ticking all the boxes for a strong recovery

# We raise our 2021 GDP forecast to 7.9% on strong Q2 performance – 260bps above consensus

Economic recovery has been progressing much stronger in Greece than expected. The economy grew by 3.4% q/q in Q2 following an upwardly revised +4.5% q/q in Q1, +3.5% q/q in Q4 2020 and +3.9% q/q in Q3 2020. This puts the sequential acceleration of GDP on the strongest course in the last 20 years and y/y growth rate reached 16.2% y/y. Importantly, GDP had fully recovered from the pandemic shock by Q2 2021. We raise our GDP forecast from 5.6% to 7.9% in 2021 given Q2's rebound, although lower our 2022 growth estimate from 6.0% previously to 5.0% as many recovery gains seem to have been captured earlier. Our forecast is 260bps higher than consensus for 2021 and 20bps above consensus for 2022.

### Available data points to a continuous rebound in activity in Q3

Available data is consistent with an ongoing recovery in Q3. Google's mobility data shows that there was a strong surge in activity in July, August and September. This mainly reflects booming consumption (groceries & retail), but also travel via transit stations. Business sentiment jumped to to 113 in August 2021, reaching one of the highest levels since 2000. The rebound in sentiment reflects the optimism in industry and construction. The optimism in industry was also mirrored by the manufacturing PMI rising to an all-time high in August, while in our view the upbeat mood in construction should be also connected to the launch of RRF projects (EUR 4bn received in early August). Anecdotal evidence indicates that tourist arrivals in July and August have substantially improved over the 2020 levels and travel bookings for September and October also show strong demand which could surpass the government's expectations.

### Greece to benefit strongly from the RRF flows

Greece should also benefit from the Recovery and Resilience Facility (RRF) flows starting from H2 2021. Greece is eligible for EUR 18bn in grants and EUR 12bn in loans (10% of GDP and 7% of GDP respectively). Based on the Bank of Greece's calculation, the RRF funds in combination with selected structural reforms (improving product markets, increasing labour force participation and enhancing productivity) could boost GDP levels by 30ppt cumulatively in 2021-2026 vs the baseline and create 180k jobs. Importantly, Greece also has more than EUR 10bn in outstanding funds from the 2014-20 MFF (Multiannual Financial Framework), which are yet to be absorbed given that Greece has contracted projects for more than 100% of the available envelope.

### Major drop in the budget deficit in 2022, public debt to start declining this year

Greece officially targets a budget deficit of -9.9% of GDP this year, with a primary balance target of -7.2% of GDP. This includes EUR 20bn (11% of GDP) costs of Covid-19 related measures. The budget deficit is expected to be cut significantly to -2.9% of GDP in 2022 – which is likely to be driven by the fact that c.90% of the previously introduced spending side measures are likely to be phased out. We expect public debt (as a % of GDP) to decline from 205.6% of GDP in 2020 to 186% of GDP by 2022.

### Banks: currently de-risking and ready to lend

Very sizeable non-performing exposure (NPE) securitizations and outright portfolio sales accelerated de-risking of the banks' balance sheet ytd. BoG data shows the aggregate NPL ratio of the sector dropping by more than 11p.p. alone in Q2 21 and by close to 20p.p. since YE'19. With all four systemic banks on a path towards single digit NPE ratios by YE'22 and now sufficient capacity to lend, we expect the sector to contribute significantly to the financing of the economic recovery. Banks' strategic plans hinge on substantial net new lending in order to achieve the targeted >10% RoTEs medium term.

### **Economics**

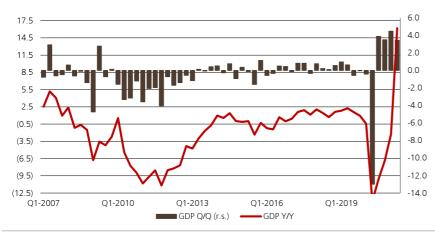
### EMEA Emerging

Gyorgy Kovacs Economist gyorgy.kovacs@ubs.com +44-20-7568 7563

Mate Nemes, CFA Analyst mate.nemes@ubs.com +41-44-234 23 18

## Economic growth and activity

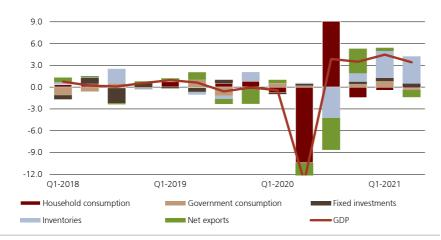
Figure 1: We raise our GDP forecast to 7.8% in 2021



The economy grew by 3.4% q/q in Q2 following an upwardly revised +4.5% q/q in Q1, +3.5% q/q in Q4 2020 and +3.9% q/q in Q3 2020. This puts the sequential acceleration of GDP on the strongest course in the last 20 years and y/y growth rate reached 16.2% y/y. Importantly, GDP had fully recovered from the pandemic shock by Q2 2021. We raise our GDP forecast from 5.6% to 7.8% in 2021 given Q2's rebound (carry-over would imply 7.3% growth in 2021).

Source : ELSTAT, Haver, UBS

Figure 2: Sequential (q/q) GDP outperformance driven by capital formation and exports, %



During the last three quarters sequential (q/q) GDP growth has been increasingly driven by: a) capital formation – dominantly inventory accumulation – but also gross fixed capital formation (machinery & equipment, intellectual property, and construction); and b) exports – in particular exports of services recently. In addition, the drag from private consumption became smaller.

Source : ELSTAT, Haver, UBS

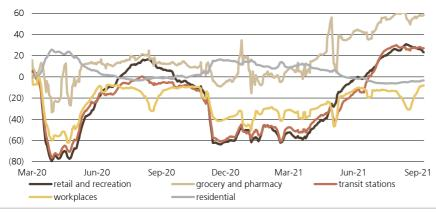


Figure 3: Improving mobility points to a continuous rebound in Q3

Source : Google, UBS. https://www.google.com/covid19/mobility/

Greece started to ease mobility restrictions from April onwards (see here), which includes the official launch of the tourism season from 15 May. Google's mobility data shows a surge in activity in July, August and September. This mainly reflects booming consumption, but also travel via transit stations. In our view, the makes it very likely that Q3 GDP growth is likely to deliver another quarter of sequential increase, though at a slower rate. The available hard data also points in this direction: July IP up +0.3% versus Q2 average level.

Jan-2011

4800

4600

4400

4200

4000

3800

3600

3400

3200

3000

Jan-2009

Source : ELSTAT, Haver, UBS

5

Jan-2019

highest since 2011. The government responded to the pandemic related pressures and supported workers with a temporary suspension in their labour contracts (while keeping their positions). According to the **European Commission there were** c.547k employees protected under the scheme in March 2021. In addition, the employment subsidy program also created 30k jobs, while the short-term work scheme ('Synergasia') also provided support to 17k employees.

### Figure 6: Unemployment falls to new lows, labour market shielded by government programs

Jan-2015

Jan-2017

Unemployment rate, %

Jan-2013

Employment, ths pple

Business sentiment jumped to to 113 in August 2021, reaching one of the highest levels since 2000. The rebound in sentiment reflects the optimism in industry and construction. The optimism in industry was also mirrored by the manufacturing PMI rising to an alltime high in August (output, orders, employment), while in our view the upbeat mood in construction should be also connected to the launch of **RRF** projects (EUR 4bn received in early August). The recovery in services and retail sector also gained momentum in June-August. Consumer sentiment, however, remains more depressed.

The 2021 economic recovery is also

budget balance) in 2020, the Greek

impulse. The cost of Covid-19 related measures amounted to EUR 23bn

discretionary measures were: a) 3ppt

d) working capital grants to several

Greek unemployment rate fell to

15.0% (seasonally adjusted) in June 2021, the lowest level since 2010.

**Employment bounced back to close** 

to 4mn level by June (+4.8% y/y), the

fiscal policy. Following a fiscal

impulse of almost 7% of GDP (change in the structural primary

economy should benefit from another 2.1% of GDP worth of fiscal

2021. In 2021 the key new

sectors.

30

25

20

15

10

0

Jan-2021

reduction in the social security

contribution; b) suspension of solidarity tax; c) grants to SMEs; and

Figure 4: Business sentiment reaches record levels in August 2021

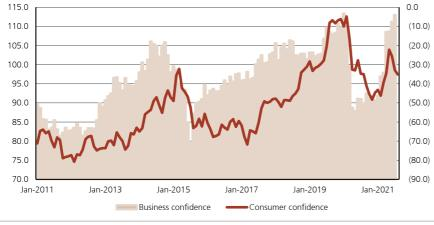
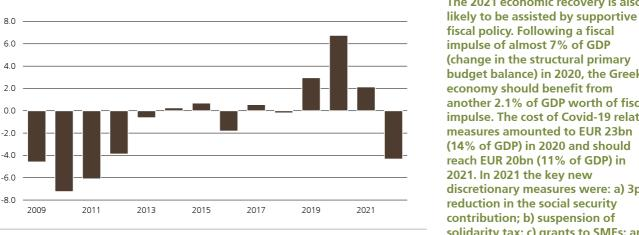


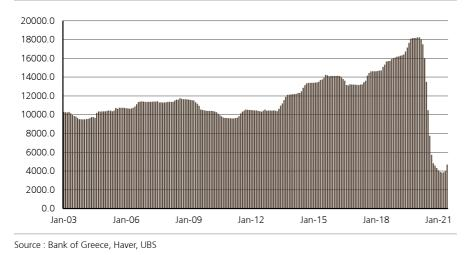
Figure 5: Fiscal policy to remain expansionary in 2021: fiscal impulse, % of GDP \*

Source : European Commission, Haver, UBS



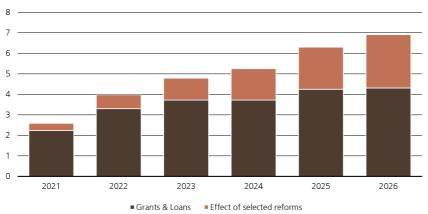
Source : European Commission, Haver, UBS. \*Positive values mean fiscal stimulus.

### Figure 7: Revival of tourism - can targets be exceeded? Tourism revenues, EUR mn, 12m rolling



Tourism has also seen a substantial rebound already in June. Anecdotal evidence indicates that tourist arrivals in July and August have substantially improved versus last year (in some places even above the 2019 levels) - and travel bookings for September and October also show strong demand. There is a chance that tourism receipts can surpass the government's EUR 8bn target (40% of the 2019's EUR 18bn record level, but doubling from last year's EUR 4bn). So far in H1 2021 tourism revenues amounted to EUR 1.1bn, but it is important to point out that usually July-September practically accounts for 60% of annual revenues.

Figure 8: Starting from H2 2021 the RRF flows should also start to add to growth: additional GDP level per year\*



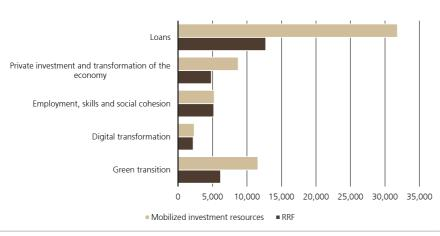
(RRF) flows starting from H2 2021. Greece is eligible for EUR 18bn in grants and EUR 12bn in loans (10% of GDP and 7% of GDP respectively). Based on the Bank of Greece's calculation, the RRF funds in combination with selected structural reforms (affecting product market, increasing labour force participation and enhancing productivity) could boost GDP levels by 30ppt cumulatively in 2021-2026 versus the baseline and create 180k jobs. A large part of the economic impact should come from the private investments financed by loans, and also from increased public investments financed by grants.

GDP growth should also benefit from the Recovery and Resilience Facility

Greece will focus on four policy areas when it comes to using the RRF grants: green transition, digital transformation, employment & social cohesion and private investment & economic transformation. Greece is expected to meet the benchmarks for both green spending (38% vs 37%) and for digital transformation (25% vs 20%). Greece also expects to mobilize a broader range of investment resources – particularly in case of loans (3x the target sum of the RRF). Altogether the mobilized investments could reach EUR 60bn or twice the size of the RRF envelope.

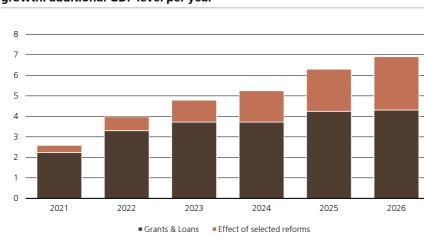
# state level

Source : Bank of Greece, UBS. \*Increase in GDP level in a given year as a result of RRF compared to the steady-

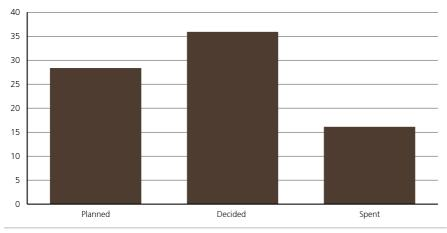


### Figure 9: RRF funds distribution by policy priority, EUR bn

Source : Bank of Greece, UBS



# Figure 10: Still more than 40% of the 2014-20 MFF funds have not yet been utilized (EUR bn)\*



Importantly, Greece also has available funds outstanding from the 2014-20 MFF (Multiannual Financial Framework), which are still outstanding for absorption given that Greece has contracted projects for more than 100% of the available envelope. Greece's actual drawdown was at 57% of the target sum at the end of 2020 – somewhat below the CE3's rate of 58-64%. This still leaves more than c.EUR 10bn available resources for additional growth in 2021-22.

Source : European Commission, UBS. As of June 2021.

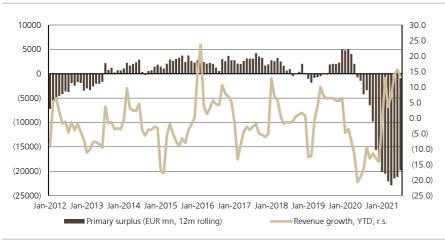
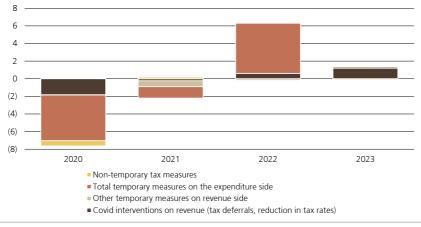


Figure 11: 2021 budget execution runs better than targeted; deficit to be cut visibly in 2022

Greece officially targets a budget deficit of -9.9% of GDP this year, with a primary balance target of -7.2% of GDP. As detailed above on Figure 5, this includes EUR 20bn (9% of GDP) costs of Covid-19 related measures out of which EUR 6.3bn spending has already taken place in January-July 2021. Budget execution so far runs better than targeted: the January-July 2021 primary budget deficit reached EUR -9.1bn, EUR 0.5bn less than the target - driven by spending restraint. The budget deficit is expected to be cut significantly to -2.9% of GDP in 2022.

Source : Ministry of Finance, Haver, UBS

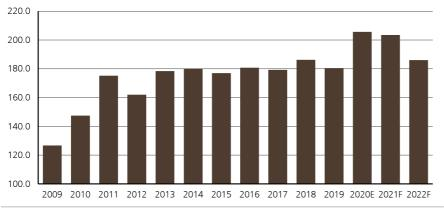


#### Figure 12: Discretionary stimulus measures in 2020-23, % of GDP\*

Source : Ministry of Finance, UBS. \* Negative values means stimulus leading to higher budget deficit. The chart does not include the recently announced EUR 4bn worth of mainly tax cuts for H2 2021.

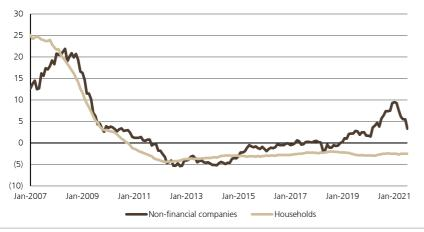
The timing and phasing out of pandemic related stimulus measures explain a large part of the expected changes in the budget balance. Last year Greece deployed 7.6% of GDP worth of discretionary fiscal stimulus, out of which c.70% were rising expenditures (advance payments to businesses, special allowance for firms). This year Greece added new stimulus measures - again mainly in the form of new expenditures (SME grants, working capital measures). However, in 2022 c.90% of the previously introduced spending side measures is likely to be phased out – which should help the budget deficit to fall substantially next year.

# Figure 13: Public debt-to-GDP to start to decline in 2021 and to drop below 190% of GDP in 2022



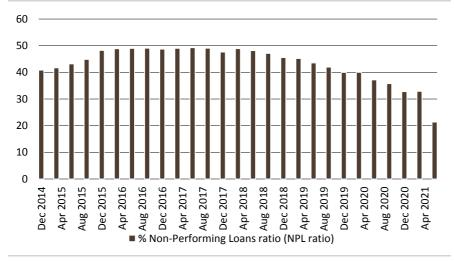
Source : Ministry of Finance, Haver, UBS

Figure 14: Not much help from lending growth so far (% y/y)



Source : Bank of Greece, Haver, UBS

### Figure 15: The bank sector's NPL ratio dropped sharply in Q2 21



Source : Bank of Greece, UBS

We expect public debt (as a % of GDP) to decline from 205.6% of GDP in 2020 to 186% of GDP by 2022. Greece maintained an active presence on the capital markets, raising EUR 11.5bn from the markets this year (most recently EUR 2.5bn from the simultaneous re-issue of a 5-year and 30-year bond on 1 September). Greece also repaid EUR 3.3bn to the IMF early in mid-March, taking the outstanding stock of debt to the IMF only to EUR 1.8bn. Finally, Greece had a high level of cash reserves (c.EUR 28bn in July). A key issue for Greek government bonds is what happens after PEPP (which includes Greek bonds).

The rebound in economic activity largely happened without a lot of help from bank lending. The Bank of Greece's data suggest that credits to the private sector increased by 1.2% y/y in July 2021, which is the slowest pace this year – in part reflecting the fact that credit growth accelerated in throughout most of 2020. Corporate lending growth has been expanding in year-on-year terms since 2019, but momentum in this segment has slowed to 3.3% y/y. At the same time, household loan growth continued to decline by around -2.5% y/y. A re-acceleration of credit growth would represent another source of growth for the mediumterm.

Multi-billion € NPE securitizations (benefitting from the government guaranteed Hercules Asset Protection Scheme, HAPS) helped banks reduce NPE and NPL ratios since YE2019, with substantial benefits from derecognition crystallizing in Q2 21. Systemic banks are targeting single digit NPE ratios by YE2022 through HAPS-guaranteed securitizations, outright portfolio sales, internal workout, and liquidations.

### Valuation Method and Risk Statement

Risks include macroeconomic variables (such as GDP growth rates and inflation), economic slowdown, a weakening currency, global economic events, and government policy changes. Also, in addition to industry and company specific risk, we point out to investors the potential risks inherent in investing in companies with significant assets and business operations in GEM. Potential emerging market related risks include, but are not limited to, the volatile nature of the currency, regulatory and socio-political risk, and abrupt potential changes in the cost of capital and economic growth outlook.

## **Required Disclosures**

This report has been prepared by UBS AG London Branch, an affiliate of UBS AG. UBS AG, its subsidiaries, branches and affiliates are referred to herein as UBS.

For information on the ways in which UBS manages conflicts and maintains independence of its research product; historical performance information; certain additional disclosures concerning UBS research recommendations; and terms and conditions for certain third party data used in research report, please visit https://www.ubs.com/disclosures. The figures contained in performance charts refer to the past; past performance is not a reliable indicator of future results. Additional information will be made available upon request. UBS Securities Co. Limited is licensed to conduct securities investment consultancy businesses by the China Securities Regulatory Commission. UBS acts or may act as principal in the debt securities (or in related derivatives) that may be the subject of this report. This recommendation was finalized on: 14 September 2021 11:47 PM GMT. UBS has designated certain Research department members as Derivatives Research Analysts where those department members publish research principally on the analysis of the price or market for a derivative, and provide information reasonably sufficient upon which to base a decision to enter into a derivatives transaction. Where Derivatives Research Analysts co-author research reports with Equity Research Analysts or Economists, the Derivatives Research Analyst is responsible for the derivatives investment views, forecasts, and/or recommendations. Quantitative Research Review: UBS publishes a quantitative assessment of its analysts' responses to certain questions about the likelihood of an occurrence of a number of short term factors in a product known as the 'Quantitative Research Review'. Views contained in this assessment on a particular stock reflect only the views on those short term factors which are a different timeframe to the 12-month timeframe reflected in any equity rating set out in this note. For the latest responses, please click https://neo.ubs.com/quantitative, or speak to your UBS sales representative for access to the report.

### **Analyst Certification:**

Each research analyst primarily responsible for the content of this research report, in whole or in part, certifies that with respect to each security or issuer that the analyst covered in this report: (1) all of the views expressed accurately reflect his or her personal views about those securities or issuers and were prepared in an independent manner, including with respect to UBS, and (2) no part of his or her compensation was, is, or will be, directly or indirectly, related to the specific recommendations or views expressed by that research analyst in the research report.

Research analysts contributing to this report who are employed by any non-US affiliate of UBS Securities LLC are not registered/ qualified as research analysts with FINRA. Such analysts may not be associated persons of UBS Securities LLC and therefore are not subject to the FINRA restrictions on communications with a subject company, public appearances, and trading securities held by a research analyst account. The name of each affiliate and analyst employed by that affiliate contributing to this report, if any, follows.

UBS AG: Mate Nemes, CFA. UBS AG London Branch: Gyorgy Kovacs.

| lasuar Nama |  |  |  |
|-------------|--|--|--|
| lssuer Name |  |  |  |
|             |  |  |  |

### **Hellenic Republic**

Unless otherwise indicated, please refer to the Valuation and Risk sections within the body of this report. For a complete set of disclosure statements associated with the companies discussed in this report, including information on valuation and risk, please contact UBS Securities LLC, 1285 Avenue of Americas, New York, NY 10019, USA, Attention: Investment Research.

## **Global Disclaimer**

This document has been prepared by UBS AG London Branch, an affiliate of UBS AG. UBS AG, its subsidiaries, branches and affiliates are referred to herein as UBS. This Document is provided solely to recipients who are expressly authorized by UBS to receive it. If you are not so authorized you must immediately destroy the Document.

Global Research is provided to our clients through UBS Neo, and in certain instances, UBS.com and any other system or distribution method specifically identified in one or more communications distributed through UBS Neo or UBS.com (each a system) as an approved means for distributing Global Research. It may also be made available through third party vendors and distributed by UBS and/or third parties via e-mail or alternative electronic means. The level and types of services provided by Global Research to a client may vary depending upon various factors such as a client's individual preferences as to the frequency and manner of receiving communications, a client's risk profile and investment focus and perspective (e.g., market wide, sector specific, long-term, short-term, etc.), the size and scope of the overall client relationship with UBS and legal and regulatory constraints.

All Global Research is available on UBS Neo. Please contact your UBS sales representative if you wish to discuss your access to UBS Neo.

When you receive Global Research through a system, your access and/or use of such Global Research is subject to this Global Research Disclaimer and to the UBS Neo Platform Use Agreement (the "Neo Terms") together with any other relevant terms of use governing the applicable System.

When you receive Global Research via a third party vendor, e-mail or other electronic means, you agree that use shall be subject to this Global Research Disclaimer, the Neo Terms and where applicable the UBS investment Bank terms of business (<u>https://www.ubs.com/global/en/investment-bank/regulatory.html</u>) and to UBS's Terms of Use/Disclaimer (<u>http://www.ubs.com/global/en/legalinfo2/disclaimer.html</u>). In addition, you consent to UBS processing your personal data and using cookies in accordance with our Privacy Statement (<u>http://www.ubs.com/global/en/legalinfo2/privacy.html</u>) and cookie notice (<u>http://www.ubs.com/global/en/legalinfo2/disclaimer.html</u>). homepage/cookies/cookie-management.html)

If you receive Global Research, whether through a System or by any other means, you agree that you shall not copy, revise, amend, create a derivative work, provide to any third party, or in any way commercially exploit any UBS research provided via Global Research or otherwise, and that you shall not extract data from any research or estimates provided to you via Global Research or otherwise, without the prior written consent of UBS.

In certain circumstances (including for example, if you are an academic or a member of the media) you may receive Global Research otherwise than in the capacity of a client of UBS and you understand and agree that (i) the Global Research is provided to you for information purposes only; (ii) for the purposes of receiving it you are not intended to be and will not be treated as a "client" of UBS for any legal or regulatory purpose; (iii) the Global Research must not be relied on or acted upon for any purpose; and (iv) such content is subject to the relevant disclaimers that follow.

This document is for distribution only as may be permitted by law. It is not directed to, or intended for distribution to or use by, any person or entity who is a citizen or resident of or located in any locality, state, country or other jurisdiction where such distribution, publication, availability or use would be contrary to law or regulation or would subject UBS to any registration or licensing requirement within such jurisdiction.

This document is a general communication and is educational in nature; it is not an advertisement nor is it a solicitation or an offer to buy or sell any financial instruments or to participate in any particular trading strategy. Nothing in this document constitutes a representation that any investment strategy or recommendation is suitable or appropriate to an investor's individual circumstances or otherwise constitutes a personal recommendation. By providing this document, none of UBS or its representatives has any responsibility or authority to provide or have provided investment advice in a fiduciary capacity or otherwise. Investments involve risks, and investors should exercise prudence and their own judgment in making their investment decisions. None of UBS or its representatives is suggesting that the recipient or any other person take a specific course of action or any action at all. By receiving this document, the recipient acknowledges and agrees with the intended purpose described above and further disclaims any expectation or belief that the information constitutes investment advice to the recipient or otherwise purports to meet the investment objectives of the recipient. The financial instruments described in the document may not be eligible for sale in all jurisdictions or to certain categories of investors.

Options, structured derivative products and futures (including OTC derivatives) are not suitable for all investors. Trading in these instruments is considered risky and may be appropriate only for sophisticated investors. Prior to buying or selling an option, and for the complete risks relating to options, you must receive a copy of "The Characteristics and Risks of Standardized Options." You may read the document at <a href="http://www.theocc.com/publications/risks/riskchap1.jsp">http://www.theocc.com/publications/risks/riskchap1.jsp</a> or ask your salesperson for a copy. Various theoretical explanations of the risks associated with these instruments have been published. Supporting documentation for any claims, comparisons, recommendations, statistics or other technical data will be supplied upon request. Past performance is not necessarily indicative of the receiver and calce of patterns cruches and tradelog. Decourse future results. Transaction costs may be significant in option strategies calling for multiple purchases and sales of options, such as spreads and straddles. Because of the importance of tax considerations to many options transactions, the investor considering options should consult with his/her tax advisor as to how taxes affect the outcome of contemplated options transactions.

Mortgage and asset-backed securities may involve a high degree of risk and may be highly volatile in response to fluctuations in interest rates or other market conditions. Foreign currency rates of exchange may adversely affect the value, price or income of any security or related instrument referred to in the document. For investment advice, trade execution or other enquiries, clients should contact their local sales representative.

The value of any investment or income may go down as well as up, and investors may not get back the full (or any) amount invested. Past performance is not necessarily a guide to future performance. Neither UBS nor any of its directors, employees or agents accepts any liability for any loss (including investment loss) or damage arising out of the use of all or any of the Information.

Prior to making any investment or financial decisions, any recipient of this document or the information should take steps to understand the risk and return of the investment and seek individualized advice from his or her personal financial, legal, tax and other professional advisor's that takes into account all the particular facts and circumstances of his or her investment objectives.

Any prices stated in this document are for information purposes only and do not represent valuations for individual securities or other financial instruments. There is no representation that any transaction can or could have been effected at those prices, and any prices do not necessarily reflect UBS's internal books and records or theoretical model-based valuations and may be based on certain assumptions. Different assumptions by UBS or any other source may yield substantially different results

No representation or warranty, either expressed or implied, is provided in relation to the accuracy, completeness or reliability of the information contained in any materials to which this document relates (the "Information"), except with respect to Information concerning UBS. The Information is not intended to be a complete statement or summary of the securities, markets or developments referred to in the document. UBS does not undertake to update or keep current the Information. Any opinions expressed in this document may change without notice and may differ or be contrary to opinions expressed by other business areas or groups, personnel or other representative of UBS. Any statements contained in this report attributed to a third party represent UBS's interpretation of the data, information and/or opinions provided by that third party either publicly or through a subscription service, and such use and interpretation have not been reviewed by the third party. In no circumstances may this document or any of the Information (including any forecast, value, index or other calculated amount ("Values")) be used for any of the following purposes:

#### (i) valuation or accounting purposes:

(ii) to determine the amounts due or payable, the price or the value of any financial instrument or financial contract; or

(iii) to measure the performance of any financial instrument including, without limitation, for the purpose of tracking the return or performance of any Value or of defining the asset allocation of portfolio or of computing performance fees.

By receiving this document and the Information you will be deemed to represent and warrant to UBS that you will not use this document or any of the Information for any of the above purposes or otherwise rely upon this document or any of the Information.

UBS has policies and procedures, which include, without limitation, independence policies and permanent information barriers, that are intended, and upon which UBS relies, to manage potential conflicts of interest and control the flow of information within divisions of UBS and among its subsidiaries, branches and affiliates. For further information on the ways in which UBS manages conflicts and maintains independence of its research products, historical performance information and certain additional disclosures concerning UBS research recommendations, please visit https://www.ubs.com/disclosures

Research will initiate, update and cease coverage solely at the discretion of UBS Research Management, which will also have sole discretion on the timing and frequency of any published research product. The analysis contained in this document is based on numerous assumptions. All material information in relation to published research reports, such as valuation methodology, risk statements, underlying assumptions (including sensitivity analysis of those assumptions), ratings history etc. as required by the Market Abuse Regulation, can be found on UBS Neo. Different assumptions could result in materially different results.

The analyst(s) responsible for the preparation of this document may interact with trading desk personnel, sales personnel and other parties for the purpose of gathering, applying and interpreting market information. UBS relies on information barriers to control the flow of information contained in one or more areas within UBS into other areas, units, groups or affiliates of UBS. The compensation of the analyst who prepared this document is determined exclusively by research management and senior management (not including investment banking). Analyst compensation is not based on investment banking revenues; however, compensation may relate to the revenues of UBS and/or its divisions as a whole, of which investment banking, sales and trading are a part, and UBS's subsidiaries,

#### branches and affiliates as a whole

For financial instruments admitted to trading on an EU regulated market: UBS AG, its affiliates or subsidiaries (excluding UBS Securities LLC) acts as a market maker or liquidity provider (in accordance with the interpretation of these terms under English law or, if not carried out by UBS in the UK the law of the relevant jurisdiction in which UBS determines it carries out the activity) in the financial instruments of the issuer save that where the activity of liquidity provider is carried out in accordance with the definition given to it by the laws and regulations of any other EU jurisdictions, such information is separately disclosed in this document. For financial instruments admitted to trading on a non-EU regulated market: UBS may act as a market maker save that where this activity is carried out in the US in accordance with the definition given to it by the relevant laws and regulations, such activity will be specifically disclosed in this document. UBS may have issued a warrant the value of which is based on one or more of the financial instruments referred to in the document. UBS and its affiliates and employees may have long or short positions, trade as principal and buy and sell in instruments or derivatives identified herein; such transactions or positions may be inconsistent with the opinions expressed in this document.

Within the past 12 months UBS AG, its affiliates or subsidiaries may have received or provided investment services and activities or ancillary services as per MiFID II which may have given rise to a payment or promise of a payment in relation to these services from or to this company.

Where Global Research refers to "UBS Evidence Lab Inside" or has made use of data provided by UBS Evidence Lab you understand that UBS Evidence Lab is a separate department to Global Research and that UBS Evidence Lab does not provide research, investment recommendations or advice. UBS Evidence Lab may provide services to other internal and external clients.

**United Kingdom:** This material is distributed by UBS AG, London Branch to persons who are eligible counterparties or professional clients. UBS AG, London Branch is authorised by the Prudential Regulation Authority and subject to regulation by the Financial Conduct Authority and limited regulation by the Prudential Regulation Authority. **Europe:** Except as otherwise specified herein, these materials are distributed by UBS Europe SE, a subsidiary of UBS AG, to persons who are Regulation Authority. Europe: Except as otherwise specified herein, these materials are distributed by UBS Europe SE, a subsidiary of UBS AG, to persons who are eligible counterparties or professional clients (as detailed in the Bundesanstalt fur Finanzdienstleistungsaufsicht (BaFin) Rules and according to MIFID) and are only available to such persons. The information does not apply to, and should not be relied upon by, retail clients. UBS Europe SE is authorised by the European Central Bank (ECB) and regulated by the BaFin and the ECB. **Germany:** Where an analyst of UBS Europe SE has contributed to this document, the document is also deemed to have been prepared by UBS Europe SE. In all cases it is distributed by UBS Europe SE and UBS AG, London Branch. **Luxembourg, the Netherlands, Belgium and Ireland:** Where an analyst of UBS Europe SE has contributed to this document, the document is also deemed to have been prepared by UBS Europe SE. In all cases it is distributed by UBS Europe SE and UBS AG, London Branch. **Luxembourg, the Netherlands, Belgium and Ireland:** Where an analyst of UBS Europe SE and UBS AG, London Branch. **SE**. In all cases it is distributed by UBS Europe SE and UBS AG, London Branch. No information in this document is provided for the purpose of offering, marketing and sale by any means of any capital market instruments and services in the Republic of Turkey. Therefore, this document may not be considered as an offer made or to be made to residents of the Republic of Turkey. UBS AG, London Branch is not licensed by the Turkish Capital Market Board under the provisions of the Capital Market Law (Law No. 6362). Accordingly, neither this document nor any other offering material related to the instrument/services may be utilized in compartion with providing any capital market services to persons within the Benuible of Turkey without the prior. to the instruments/services may be utilized in connection with providing any capital market services to persons within the Republic of Turkey without the prior approval of the Capital Market Board. However, according to article 15 (d) (ii) of the Decree No. 32, there is no restriction on the purchase or sale of the securities abroad by residents of the Republic of Turkey. **Poland:** Distributed by UBS Europe SE (spolka z ograniczona odpowiedzialnoscia) Oddzial w Polsce regulated by the Polish Financial Supervision Authority. Where an analyst of UBS Europe SE (spolka z ograniczona odpowiedzialnoscia) Oddzial w Polsce regulated by the document, the document is also deemed to have been prepared by UBS Europe SE (spolka z ograniczona odpowiedzialnoscia) Oddzial w Polsce Russia: Prepared and distributed by UBS Bank (OOO). "Should not be construed as an individual Investment Recommendation for the purpose of the Russian Law" - Federal Law #39-FZ ON THE SECURITIES MARKET Articles 6.1-6.2. Switzerland: Distributed by UBS Europe SE and distributed by UBS Europe SE, Italy Branch Natority (FINMA). Italy: Prepared by UBS Europe SE and distributed by UBS Europe SE, Italy Branch has contributed to this document, the document is also deemed to have been prepared by UBS Europe SE, Italy Branch has contributed by UBS Europe SE, Italy Branch has contributed by UBS Europe SE and UBS Europe SE and UBS Europe SE, Italy Branch has contributed by UBS Europe SE and UBS Europe SE, Italy Branch has contributed by UBS Europe SE and UBS Europe SE, Italy Branch has contributed by UBS Europe SE and UBS Europe SE and UBS Europe SE, Italy Branch has contributed by UBS Europe SE, Italy Branch has contributed by UBS Europe SE and UBS Europe SE and UBS Europe SE, Italy Branch has contributed by UBS Europe SE and UBS Europe SE, Italy Branch has contributed by UBS Europe SE and UBS Europe SE and UBS Europe SE and UBS Europe SE, Italy Branch has contributed by UBS Europe SE and UBS Europe SE and UBS Europe SE, Italy Branch has contributed by UBS Europe SE and UBS Euro The swiss financial Market Supervisory Authority (FINMA). Italy: Prepared by UBS Europe SE and distributed by UBS Europe SE, Italy Branch, Where an analyst of UBS Europe SE, Italy Branch has contributed to this document, the document is also deemed to have been prepared by UBS Europe SE, France Branch Mas contributed to this document, the document is also deemed to have been prepared by UBS Europe SE, France Branch MSE Europe SE, and UBS Europe SE, Spain Branch. Supervisor SE, Spain Branch Breard By UBS Europe SE, Spain Branch Mere an analyst of UBS Europe SE, Spain Branch Supervisor SUPPVISON, Supervisor Superviso Advisor Rule. **Canada:** Distributed by UBS Securities Canada Inc., a registered investment dealer in Canada and a Member-Canadian Investor Protection Fund, or by another affiliate of UBS AG that is registered to conduct business in Canada or is otherwise exempt from registration. **Brazil:** Except as otherwise specified herein, this material is prepared by UBS Brasil CCTVM S.A.<sup>1</sup> to persons who are eligible investors residing in Brazil, which are considered to be Investidores Profissionais, as designated by the applicable regulation, mainly the CVM Instruction No. 539 from the 13th of November 2013 (determines the duty to verify the suitability of products, services and transactions with regards to the client's profile). <sup>1</sup>UBS Brasil CCTVM S.A. is a subsidiary of UBS BB Servicos de Assessoria Financeira e Participacoes S.A. ("UBS BB"). UBS BB is an association between UBS AG and Banco do Brasil, of which UBS AG is the majority owner. **Mexico:** This report has been distributed and prepared by UBS Casa de Bolsa, S.A. de C.V., a subsidiary of UBS AG. This document is intended for distribution to institutional on the persons or entities different from UBS Casa de Bolsa, S.A. de C.V., or different from entities belonging to the same financial group or business group of such **Hong Kong:** Distributed by UBS Securities Asia Limited. Please contact local licensed persons of UBS Securities Asia Limited in respect of any matters arising from, or in connection with, the analysis or document **Singapore:** Distributed by UBS Securities Pte. Ltd., an exempt financial adviser under the Singapore Financial Advisers Act (Cap. 110); or UBS AG, Singapore Branch, an exempt financial adviser under the Singapore Financial Advisers Act (Cap. 110); or UBS AG, Singapore Branch, an exempt financial adviser under the singapore Financial Advisers and Elicensed under the Singapore Banking Act (Cap. 19) regulated by the Monetary Authority of Singapore, in respect of any matters arising from, or in connection with, the analysis or document th Japan: Distributed by UBS Securities Japan Co., Ltd. to professional investors (except as otherwise permitted). Where this report has been prepared by UBS Securities Japan Co., Ltd., UBS Securities Japan Co., Ltd., us the author, publisher and distributor of the report. Distributed by UBS AG, Tokyo Branch to Professional Investors (except as otherwise permitted) in relation to foreign exchange and other banking businesses when relevant. **Australia:** Clients of UBS AG: Distributed by UBS AG (ABN 47 088 129 613 and holder of Australian Financial Services License No. 231087). Clients of UBS Securities Australia Ltd: Distributed by UBS AG, and holder of Australian Financial Services License No. 231098). This Document contains general information and/or general advice only and does not constitute personal financial product advice. As such, the Information in this document has been prepared without taking into account any investor's objectives, financial situation on needs, and investors should, before acting on the Information, consider the appropriateness of the Information on this document relates to the acquisition, or potential acquisition of a particular financial product by a 'Retail' client as defined by section 761G of the Corporations Act 2001 where a Product Disclosure Statement would be required, the retail client should obtain and consider the Product Disclosure Statement relating to the product Defore making any decision about wh whether to acquire the product **New Zealand**: Distributed by UBS New Zealand Ltd. UBS New Zealand Ltd is not a registered bank in New Zealand. You are being provided with this UBS publication or material because you have indicated to UBS that you are a "wholesale client" within the meaning of section 5C of the Financial Advisers Act 2008 of New Zealand (Permitted Client). This publication or material is not intended for clients who are not Permitted Clients (non-permitted Clients). If you are a non-permitted Client you must not rely on this publication or material, you hereby (i) acknowledge that you may not rely on the content of this publication or material and that any recommendations or opinions in such this publication or material are not made or provided to you, and (ii) to the maximum extent permitted by law (a) indemnify UBS and its associates

or related entities (and their respective Directors, officers, agents and Advisors) (each a 'Relevant Person') for any loss, damage, liability or claim any of them may incur or suffer as a result of, or in connection with, your unauthorised reliance on this publication or material and (b) waive any rights or remedies you may have reliance on this publication or material. **Korea:** Distributed in Korea by UBS Securities Pte. Ltd., Seoul Branch. This report may have been edited or contributed to to any retail clients. **Malaysia:** This material is authorized to be distributed in Malaysia by UBS Securities Malaysia 5dn. Bhd (Capital Markets Services License No: CMSL/A0063/2007). This material is intended for professional/institutional clients only and not for distribution to any retail clients. **India:** Distributed by UBS Securities India Private Ltd. (Corporate Identity Number U67120MH1996PTC097299) 2/f, 2 North Avenue, Maker Maxity, Bandra Kurla Complex, Bandra (East), Mumbai (India) 400051. Phone: +912261556000. It provides brokerage services bearing SEBI Registration Number: INH00001204. UBS AG, its affiliates or subsidiaries may have debt holdings or positions in the subject Indian company/companies. Within the past 12 months, UBS AG, its affiliates or subsidiaries may have debt holdings or positions in the subject Indian company/companies or subsidiaries during the 12 months, UBS AG, its affiliates or information on associates, please refer to the Annual Report at: <u>http://www.ubs.com/global/en/about.ubs/invstors.estors.and/or non-securities services.</u> With regard to information on associates, please refer to the Annual Report at: <u>http://www.ubs.com/global/en/about.ubs/invstors.and/or non-securities services.</u> With regard to information on associates, please refer to the Annual Report at: <u>http://www.ubs.com/global/en/about.ubs/invstors.faranual/reporting.html</u> **Taiwan**. Supervisory Commission. Save for securities/instruments that are traded in a Taiwan organized exchange, this material should not

The disclosures contained in research documents produced by UBS AG, London Branch or UBS Europe SE shall be governed by and construed in accordance with English law.

UBS specifically prohibits the redistribution of this document in whole or in part without the written permission of UBS and in any event UBS accepts no liability whatsoever for any redistribution of this document or its contents or the actions of third parties in this respect. Images may depict objects or elements that are protected by third party copyright, trademarks and other intellectual property rights. © UBS 2021. The key symbol and UBS are among the registered and unregistered trademarks of UBS. All rights reserved.

